Rondò Tris 080

Rondò Tris is a series of steel poles and extruded aluminium for street lighting that stand out for the original geometry of the central body.

The LED light strips on the shaft and the decorative rings on the base give the pole a sharp character, capable of enhancing the evocative and

Technical data

spatial aspect of the context.

Product code: RTP

rev. 2021.04

GMR ENLIGHTS

CONFORMITY

C E EN40-5

MATERIALS

Pole: Steel S355 - Hot Galvanized | UNI EN 10219 - EN1461

Weight: Flange 185Kg | 408lb

Foundation 189Kg | 416lb

Decorative LED strips: RGB | Custom
Colour: GMR Dark

TERMINAL BLOCK 4x16mm²

LIGHTING FIXTURE: RONDÒ

See dedicated datasheet



Smooth fitting door

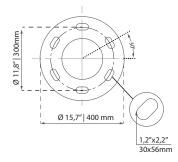


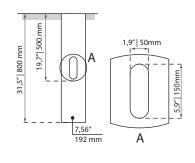
ANCHORAGE TYPE

☐ Flange

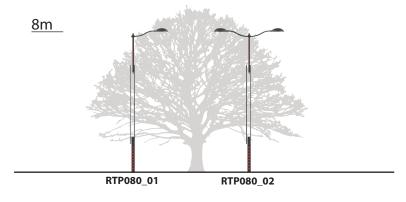


Supplied: heat-shrink sheath

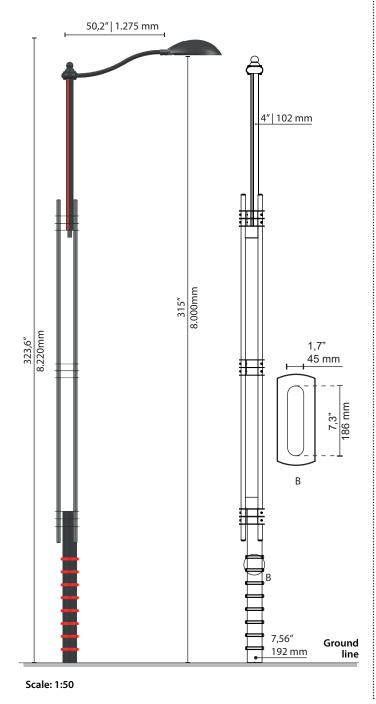




AVAILABLE CONFIGURATIONS



Extension 1.275mm | 50,2"



Rondò Tris 080

Protection cycles



GMR ENLIGHTS works with cast iron, steel and aluminum. The materials are selected and processed to maximize performance and quality.

Protection of galvanized steel surfaces for poles

The protection of galvanized steel elements is achieved by following steps:

- · Micro sandblasting;
- First epoxy layer application followed by:

Wilting > Drying > Cooling;

• Acrylic glaze layer application followed by:

Wilting > Drying > Cooling;

• Packing at least after 24-hour-drying at room temperature.

Protection of galvanized steel surfaces for brackets and pastorals

The protection of the galvanized steel elements is achieved thanks to:

- Micro sandblasting:
- Phosphoric pickling bath at a ph level ranging from 1.5 to 3;
- Rinsing with demineralised water;
- First powder layer application;
- Kiln firing;
- · Application of a final powder layer;
- Kiln roasting of the final powder layer at 180°C (356°F);
- · Cooling.

Protection of cast iron surfaces for bases

The protection of cast iron elements is achieved by the following treatments:

- Surface micro shotblasting;
- · Mono-component dip galvanizing followed by:

Wilting > Drying > Cooling;

• Epoxy micaceous primer application followed by:

Wilting > Drying > Cooling;

• Acrylic enamel application followed by:

Wilting > Drying > Cooling;

• Packing at least after 24-hour-drying at room temperature.

Protection of die-cast aluminium surfaces for lighting fixtures, tops, collars, brackets and pastorals

Lighting fixtures, brackets, pastoral, and die-cast accessories undergo a cycle of powder painting which creates a barrier against the corrosion of metal parts. Moreover this barrier makes the finished product comply with design specifications in terms of surface roughness, color and reflectance.

The cycle consists of the following steps:

- Micro sandblasting;
- Hot pickling bath in a zinc-based phosphodegreasing solution;
- Specific process for the preparation of surfaces before painting;
- · Washing with water;
- Rinsing with demineralised water and subsequent drying;
- First bowder layer application followed by kiln baking at 180°C (356°F);
- Final powder layer application using a High Durability product and final kiln roasting at 180°C (356°F).



Salt spray test

The top quality of such treatments is confirmed by salt spray tests performed in accordance with standard ISO 9227:2017 Neutral Salt Spray test (NSS).

The test was carried out for 8.000 hours at 35°C (95°F) and demostrated through the report test released.



GMR ENLIGHTS s.r.l

Legal headquarters: Strada Provinciale Specchia - Alessano, 68 • 73040 (LE)

Administrative and operational headquarters: Via Grande n°226 • 47032 Bertinoro (FC)

T+39 0543 462611 F+39 0543 449111

sales@gmrenlights.com www.gmrenlights.com